**Institutional Effectiveness Newsletter** 

Vol. 2 | Issue 5 | December 2018

# **New Registration Report**

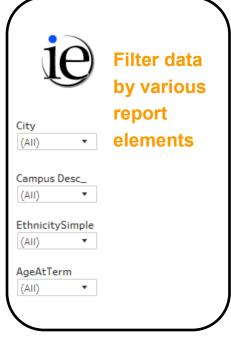
Exciting changes are happening in the world of registration reports! Beginning with the registration reports for winter 2019 and spring 2019 a new side-by-side format is being used to allow for easier comparison of previous term data to current term data. Headcount by local high school and AHC promise status is also available. And, for the first time, the entire package is wrapped up and presented to the public without need for a Tableau login (if you currently receive an emailed report, that report will continue). The registration report can be accessed via the 'Registration Report' link in the left side navigation bar on the IE homepage or by direct link --> Registration Report.

### In This Issue:

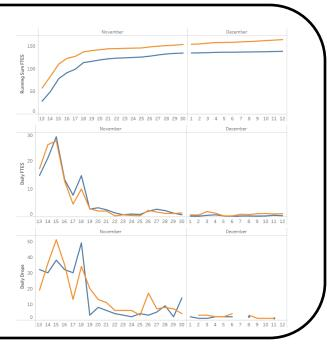
- New Reg Report for Winter and Spring
- AHC Factbook

#### Highlights of the new report:

Winter 2018 as of 12/12/2017			Winter 2019 as of 12/12/2018			Side by side for quick
	Credit	NC		Credit	NC	comparison
FTES winter prior	136	1	FTES winter current	164	1	Companioon
Enrollment winter prior	1,346	53	Enrollment winter current	1,467	63	
Drops winter prior	291	1	Drops winter current	344		



Graphs for running total of FTES, daily FTES and daily drops. Hover over the daily graphs to get detailed info



The registration reports will be updated the beginning of every week until the end of the term. Follow the link above and check out the updated report today!

### AHC Factbook 2018

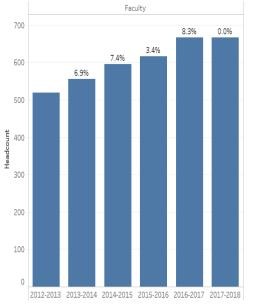
The AHC Factbook has been updated with information through spring 2018. Following the success of the online format introduced last year, the Factbook is once again interactive and online. The Factbook can be accessed via the 'Factbook' link in the left side navigation bar on the IE homepage or by direct link --> AHC Factbook

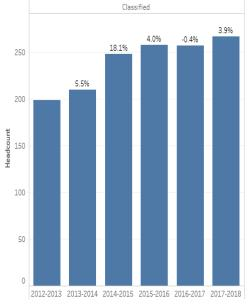
# **Factbook Highlights**

The first graphic shows the growth of faculty and classified counts at AHC over the past six years. The second graphic shows the number of regular and transfer degrees students have earned over the past five years. Many more interesting data facts await so visit the AHC Factbook today!

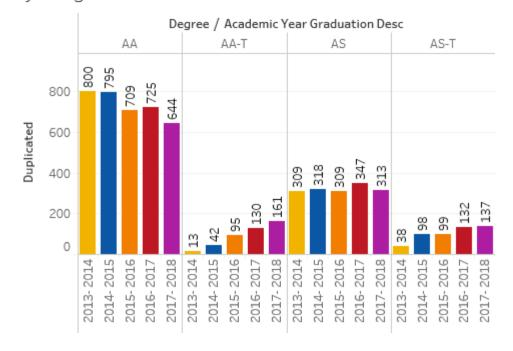
Faculty count and % change from previous year







## 2yr Degrees - Individual



### **Contact Us**

Institutional Effectiveness Bldg. A-400

Webpage | Data Request (805)922-6966 ext.3045

### Winter Reg Report Quick Stats

#### 12/12/2017 compared to 12/12/2018

Increase in 2019
compared to
2018
21%
9%
13%
6%
5%

### **Spring Reg Report Quick Stats**

Day 3 of priority Registration (11/15)

Top subjects by FTES for Spring

#### 12/12/2017 compared to 12/12/2018

	Spring	Spring		
Subject	2018 FTES	2019 FTES		
MATH	74.2	64.8		
ENGL	46.8	45.4		
CHEM	34.8	33.3		
BIOL	32.4	42.1		

The four subjects above make up about 40% of all registrations (by FTES) for day 3 of priority registration.



2 | Page